





Guide Price £325,000 - £350,000

Freehold





Grace Close, London

A well presented two double bedroom end of terrace home which is deceptively spacious. Convenient for local bus routes, amenities and access into Grove Park mainline station.

Property Features

- 19ft Lounge/Diner
- 13ft Fitted Kitchen
- Lean To
- First Floor Shower Room
- Two Double Bedrooms
- Convenient Location









Interior

Entrance Porch: Double glazed entrance door and two large storage cupboards.

Entrance Hall: Wood style laminate flooring.

Kitchen: 4.17m x 1.93m (13'8" x 6'4") Fitted with a range of modern wall and base units with complimentary work surfaces. One bowl stainless steel sink unit with separate taps and tiled splash back. Space for appliances. Plumbed for washing machine. Wood laminate flooring.

Lounge/Diner: 5.92m x 3.86m (19'5" x 12'8") Storage cupboard, wood style laminate flooring, sash windows and door to lean-to.

Lean-to: 3.78m x 1.55m (12'5" x 5'1") Door leading to Rear Garden.

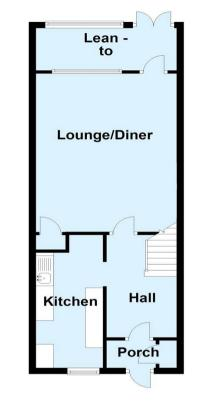
Landing: Access to loft, three large storage cupboards, carpet as fitted and sash window to side.

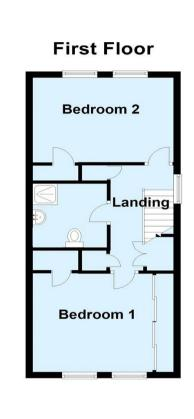
Bedroom 1: 3.86m (12'8") into wardrobes x 3.02m (9'11") Built in wardrobes, large storage cupboard and carpet as fitted.

Bedroom 2: 3.86m x 3.18m (12'8" x 10'5") Large storage cupboard, sash windows to rear and carpet as fitted.

Shower Room: Fitted with a three piece suite comprising of a pedestal wash hand basin, low level WC and walk in shower cubicle. Chrome heated towel rail, part tiled walls and tiled flooring.


Ground Floor











Exterior

Rear Garden: Mainly laid to lawn with paved patio area and raised shed to rear.

Front Garden: Paved.

Property Location

Grace Close, London, SE9 4JE





FOR MORE INFORMATION CONTACT US TODAY.

020 8859 9600 Robinson Jackson 2-4 Court Yard, Eltham, London SE9 5PZ

eltham@robinson-jackson.com

These particulars do not form part of an offer or contract and must not be relied upon as statements or representation of fact. Any areas, measurements, journey times or distances are approximate. The text, images, photographs and plans are for guidance only and are not necessarily comprehensive. It should not be assumed that the property has all necessary planning, building regulation or other consents and we have not tested any services, equipment or facilities. References to tenure are based on information supplied by the seller. Buyer should verify all information themselves by inspection or otherwise prior to a legal commitment to purchase. Photos and images are subject to copyright.