

Gillingham Road | Gillingham, Kent, ME7 4SD






## Gillingham Road, Gillingham


Robinson Michael and Jackson are delighted to offer this Three bedroom end of terrace arranged over four floors.

# **Property Features**

- Council Tax: B
- EPC Rating: E
- 1542.9 Square Feet
- 0.4 miles to Gillingham train station
- 0.4 Miles to Medway Maritime Hospital
- 75' rear garden
- Extended to rear
- Lots of space









### Interior

Entrance Door to front

**Lounge/Diner** 8.26m x 3.96m (27'1" x 13') Double glazed bay window to front. Double glazed window to rear. Stairs to first floor. Laminate flooring. Radiator

**Cellar Room** 4.6m x 4m (15'1" x 13'1") Double glazed window to front. Carpet. Radiator.

**Kitchen** 3.23m x 2.26m (10'7" x 7'5") Double glazed window to side. Range of wall and base units with work surface over. Stainless steel sink unit. Tiled splash backs. Fitted oven. Radiator.

**Bathroom** 1.63m x 1.57m (5'4" x 5'2") Frosted double glazed window to side. Low level WC. Pedestal hand wash basin. Panelled bath. Carpet. Radiator.

**Ground floor bedroom/Study** 3.96m x 2.3m (13' x 7'7") Double glazed window to side. Carpet. Radiator.

Utility area 6.93m x 1.37m (22'9" x 4'6") Door to rear. Vinyl flooring.

**Bedroom One** 3.96m x 3.1m (13' x 10'2") Double glazed window to rear. Radiator. Carpet. Stairs to loft room.

**Bedroom Two** 3.12m x 3.2m (10'3" x 10'6") Double glazed window to rear. Carpet. Radiator.

**Bathroom** 3.2m x 2.26m (10'6" x 7'5") Frosted double glazed window to side. Low level WC. Pedestal hand wash basin. Walk in shower. Bath. Wall mounted boiler. Carpet. Radiator.

**Loft Room** 3.56m x 3.45m (11'8" x 11'4") Two double glazed velux windows to rear. Laminate flooring. Eaves storage.

### Exterior

**Garden** Patio and Laid to lawn. Approximately 70ft. Fenced in. Outside tap.

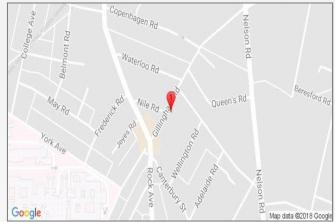






### **Property Location**

Gillingham Road, Gillingham, Kent, ME7 4SD





## FOR MORE INFORMATION CONTACT US TODAY.

Lee Franklin - Branch Partner 01634 263000 Robinson Michael & Jackson 17 High Street, Rainham, ME8 7HX rainham@robinson-jackson.com

SALES | MORTGAGES | LEGALS

**ROBINSON MICHAEL & JACKSON** 

**Additional Information** 

Discover the allure of Rainham and Gillingham, nestled in the heart of the Medway Towns. These neighbouring communities offer a unique blend of tranquillity and convenience, with picturesque landscapes and excellent transport links, including direct train services to London city centre. Residents benefit from a variety of shopping destinations such as Hempstead Valley Shopping Centre and Gillingham Business Retail Park, along with a plethora of local pubs and restaurants to enjoy. Both towns boast well-respected schools, including Rainham Mark Grammar, ensuring quality education for families.

Moreover, Rainham and Gillingham provide ample open space and recreational facilities, including Capstone Country Park, Berengrave Nature Reserve, Riverside Country Park, the Planet Ice Skating Rink, the Ski & Snowboard Centre, and Great Lines Heritage Park. This abundance of amenities caters to diverse interests and lifestyles, making these towns not just places to live, but communities to thrive in.

These particulars do not form part of an offer or contract and must not be relied upon as statements or representation of fact. Any areas, measurements, journey times or distances are approximate. The text, images, photographs and plans are for guidance only and are not necessarily comprehensive. It should not be assumed that the property has all necessary planning, building regulation or other consents and we have not tested any services, equipment or facilities. References to tenure are based on information supplied by the seller. Buyer should verify all information themselves by inspection or otherwise prior to a legal commitment to purchase. Photos and images are subject to copyright.