

Poppy Close | Belvedere, DA17 6GN
















## Poppy Close, Belvedere

Situated only a short walk from Belvedere train station is this two bedroom home situated in a cul-de-sac location which is a fantastic opportunity for any first-time buyer or an investor.

# **Property Features**

- Two double bedrooms
- Ground floor WC
- First floor shower room
- Close to Belvedere station
- Off street parking
- · Viewing advised









#### **Interior**

**Entrance Porch** Door to front, double glazed window to side, wood laminate flooring

**Ground Floor WC** Double glazed frosted window to front, low level wc, vanity wash hand basin, radiator, wood laminate flooring

**Kitchen** 2.46m x 1.98m (8'1" x 6'6") Double glazed window ot front, wall and base units, sink with mixer tap, integrated oven, gas hob, space for washing machine and fridge/freezer, part tiled walls, tiled floor

**Lounge**  $4.75 \text{m} \times 3.96 \text{m}$  (15'7" x 13') Double glazed french doors to rear, two radiators , fire surround housing electric fire, laminate flooring

**Landing** Carpet

**Bedroom 1** 3.96m x 2.51m (13' x 8'3") Double glazed window to front, radiator, carpet


**Bedroom 2** 3.96m x 2.7m (13' x 8'10") Double glazed window to rear, radiator, carpet

**Shower Room** Shower cubicle, wash hand basin, low level wc, part tiled walls, radiator, laminate flooring, extractor fan

### **Exterior**


Garden Patio, mainly laid to lawn, gravel area, shed

Parking Off street parking to front









## **Property Location**

Poppy Close, Belvedere, DA17 6GN





### **Additional Information**

At the heart of Belvedere is Nuxley Village – where you'll find shops, pubs, restaurants and the Robinson Jackson branch. Explore a little further and you'll find Lesnes Abbey, with its historic monastic ruins and formal gardens, and Bostall Woods with its protected bluebell fields and ancient trees.

Belvedere residents will be a manageable walk or one stop on the train line away from Abbey Wood's Crossrail station

Council Tax: D

EPC Rating: To be confirmed

